



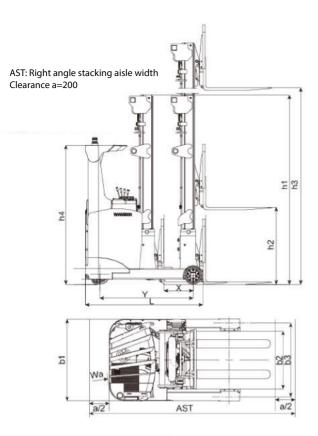
G2 series 2-2.5 t

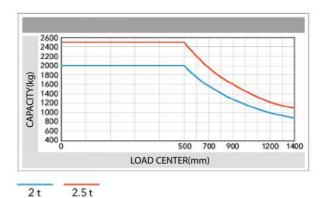




	Character							
1.01	Manufacturer	Ī		HE	LI			
1.02	Model			CQD20	CQD25			
.03	Configuration number			GC2R	GC2R			
.04	Load capacity	Q	kg	2000	2500			
.05	Load center distance	С	mm	500				
.06	Power mode			Battery				
.07	Driving mode			Stand-on				
.08	Wheel base	Υ	mm	1515	1685			
	Tire							
2.01	Tire type			Polyure	ethane			
.02	Wheel number, drive/caster/load (X=drive wheel)			1x/2	2/2			
.03	Track Width, load	b3	mm	10	78			
.04	Wheel size, load		mm	ø285×100				
.05	Wheel size, drive		mm	ø330x114				
.06	Wheel size, caster		mm	ø178	3x76			
	Size		A					
.01	Lift height	h3	mm	3300	3300			
.02	Free lift	h2	mm	80	80			
.03	Mast height, lowered	h1	mm	2424	2424			
.04	Fork size, thickness/width/length	s/e/l	mm	40x122x920	40x122x1070			
.05	Fork adjusting width		mm	244~722	244~722			
.06	Fork sideshifting		mm	±55	±55			
.07	Truck body length(fork excluded)	L	mm	1906	2076			
.08	Truck body width	b1	mm	1190	1190			
.09	Distance between support arms	b2	mm	846	846			
.10	Reach distance	14	mm	675	845			
.11	Height of overhead guard	h4	mm	2250	2250			
.12	Ground clearance, below mast	m2	mm	83	83			
.13	Turning radius	Wa	mm	1795	1965			
.14	Distance from fork front tip to center of load wheel	Х	mm	467	637			
.15	Aisle width with pallet 1100L x 1100W, clearance 200	Ast	mm	2835	2885			
.16	Aisle width with pallet 1000L x 1100W, clearance 200	Ast	mm	2760	2825			
	Performance	-						
.01	Travelling speed,with/without load		km/h	10/11.5	10/11.5			
.02	Lifting speed,with/without load		m/s	0.3/0.45	0.27/0.45			
.03	Lowering speed,with/without load		m/s	0.5/0.45	0.5/0.45			
.04	Reach speed, with/without load		m/s	0.1/0.1	0.1/0.1			
.05	Maximum climbing ability, with/without load		%	10/15	10/15			
	Weight			20,000,000				
5.01	Total weight(with battery)	Ī	kg	3200	3250			
	Battery							
5.01	Battery voltage/capacity k5	Î	V/Ah	48/420	48/450			
5.02	Battery weight		kg	750	780			
0.03	Battery box dimension		mm	1035x352x784	11035x352x784			
and Set secure surger res	Motor and controller	1	100000000	acetamerec Atom the state (Fig. 15)	1 100 6 17 1 17 1 17 1 17 1 17 1 17 1 17			
.01	Drive motor power	1	kw	5	5			
.02	Lifting motor power		kw	10	10			
.03	Steering motor power		kw	0.6	0.6			
.04	Type of driving control			MOSTI	The same state of the same sta			
.05	Type of lifting control			MOSTI				
.06	Type of steering control			MOST				
.07	Transmission box			HELI special tra				
2.08	Service brake			Elect				

NOTE: Detailed information about battery, please contact our salesmen or engineer.





Note: The vertical axis stand for load capacity and the horizontal axis stand for load center which is calculated from the front surface of the forks to the gravity of the standard load. The standard load mean a cubic with 1000mm edge length. When mast is tilted forward, using non-standard fork or loading large goods, the load capacity will be reduced. The load capacity of standard mast at different load center can be known from this load

Configuration number	Configuration	
	Manually operated valve	
	Mechanical handle control hydrolic functions	
GC2R	ZAPI travelling motor controller	
	ZAPI lifting motor controller	
	ZAPI steering motor controller	

chart.

WIDE VIEW FULL FREE 3-STAGE MAST									
Mast	Lifting height (mm)		Free lifting height(mm)		h1 Mast height, lowerd(mm)		Load capacity(kg)		Mast tilt angle
model	CQD20	CQD25	CQD20	CQD25	CQD20	CQD25	CQD20	CQD25	(front/rear)α/β
ZSM360	3600	3600	980	980	2005	2005	2000	2500	2°/4°
ZSM400	4000	4000	1110	1110	2138	2138	2000	2500	2°/4°
ZSM430	4300	4300	1210	1210	2238	2238	1900	2400	2°/4°
ZSM460	4600	4600	1310	1310	2338	2338	1900	2400	2°/4°
ZSM480	4800	4800	1380	1380	2405	2405	1800	2300	2°/4°
ZSM540	5400	5400	1580	1580	2605	2605	1500	2000	2°/4°
ZSM570	5700	5700	1680	1680	2705	2705	1450	1950	2°/4°
ZSM600	6000	6000	1780	1780	2805	2805	1400	1900	2°/4°
ZSM650	6500	6500	1947	1947	2972	2972	1300	1800	2°/4°

Mast model	h3 Lifting height (mm)		h2 Free lifting height(mm)		Mast height,	h1 lowerd(mm)	Load capacity(kg)		Mast tilt angle
	CQD20	CQD25	CQD20	CQD25	CQD20	CQD25	CQD20	CQD25	(front/rear)α/β
M250	2500	2500	80	80	2024	2024	2000	2500	2°/4°
M270	2700	2700	80	80	2124	2124	2000	2500	2°/4°
M300	3000	3000	80	80	2274	2274	2000	2500	2°/4°
M330	3300	3300	80	80	2424	2424	2000	2500	2°/4°
M360	3600	3600	80	80	2574	2574	2000	2500	2°/4°
M400	4000	4000	80	80	2774	2774	2000	2500	2°/4°
M430	4300	4300	80	80	2924	2924	1900	2400	2°/4°
M460	4600	4600	80	80	3074	3074	1900	2400	2°/4°
M500	5000	5000	80	80	3274	3274	1800	2300	2°/4°
M540	5400	5400	80	80	3474	3474	1500	2000	2°/4°

G2 series 2-2.5 t

Three phase AC type motor technology

- Three phase motor AC type motor control on travalling, lifting and steering
- Good acceleration
- Fast and sensitive respond on travel direction shifting
- Free from maintenance motor without carbon brush having long service life and low maintenance cost
- Energy regenerating during deceleration extending operation hours

Newly designed hydraulic system

- Newly designed hydraulic system with high working efficiency
- High power lifting motor
- MOSFET lifting speed governing electric controller
- New type noisy gear pump, high efficiency and long life

Optimized intelligent design

- CAN bus technology
- Parking brake on slope
- Operation sequence protection
- Travelling speed control
- Lifting speed control
- Electric controller self protection
- Dead-man footswitch traction interlock

Advanced EPS electric powered steering

- EPS electric powered steering offering easy, flexible, high
- efficient and mute operation
- Steering motor controller
- Automatic centering function
- Automatic limit on speed and accelerated speed when
- steering

Easy operated thumb switch

- To control travelling functions
- Clear operating units

Six independant braking systems

- Automatic braking when accelerator lever is released
- Emergency brake activated by releasing footswitch
- Parking brake activated by pressing button on the panel
- Automatic hold-on brake
- Parking brake activated by hydraulic control lever
- Emergency isolator







Comfort cab

- The driver's body is fully protected within the truck contours
- Padded waist, head and arm supports
- Easy reach to important operation

Overhead guard

- Overhead guard support for improved operator protection and enhanced visibility to the load
- Fence on top of the overhead guard offering driver wide view
- Beveled view angle design with front ring beam meeting humanized requirements

Displayer

- High quality meter displaying important operating data
- 180° steering angle position display
- · Display of battery power and fault code
- Travelling mode selection
- Lifting lock indication
- Hour meter
- Labor hour display

Standard configuration

AC travelling motor
AC lifting motor
AC steering motor
Electrical brake
DC/DC converter
Low noisy gear pump
Control valve (four throw)
3300mm two-stage mast
Integral sideshifter
Standard fork
Backrest
Polyurethane tire
LED meter
Front working light

Vertical battery change Warning light

Optional device

Three-stage full free lift mast
Two-stage mast
Fork with other length
Fork extension
Monitoring system
Other battery
Battery charger
Alternative colour scheme
Battery on roller for rapid side battery change





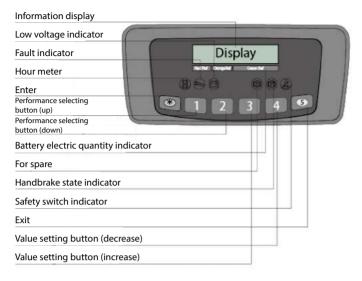
Wide view mast

- Good view when loaded
- Integral sideshifter
- High residual load capacity at high lift height
- Buffering on lifting limit Buffering on mast moving forward and backward limit
- Fork tilt
- Lift height range:2500-6500mm





Reliable special designed insrument




The reliable special instrument gives a complete display of the vital information, like operation status, fault detection, etc. It ensures the operator predominate the vehicle status more intuitive and convenient.

ZAPI standard type meter (for GC2R model)

HFI I smart fleet management system (optional

- Vehicle positioning
- Remote diagnosis
- Remote monitoring
- Maintenance reminder
- · Battery management
- Statistical form
- Vehicle management
- · Identification recognition (optional)
- · Weight management (optional)
- Collision management (optional)





RENEWABLE ENERGY TECHNOLOGIES

With the use of AC controlling renewable energy technologies, the forklift is more energy-saving and the working hour of the battery is extended by 15%





heliforklifts.co.nz

Contact us direct or get in touch with your local dealer